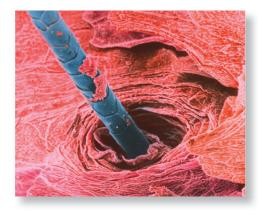
Contents

PART ONE

Organization of the Body



Chapter 1

Major Themes of Anatomy and Physiology 1

- 1.1 The Scope of Anatomy and Physiology 2
- 1.2 The Origins of Biomedical Science 3
- 1.3 Scientific Method 7
- 1.4 Human Origins and Adaptations 9
- 1.5 Human Structure 12
- 1.6 Human Function 14
- 1.7 The Language of Medicine 20
- 1.8 Review of Major Themes 22 Study Guide 25

Atlas A

General Orientation to Human Anatomy 28

- A.1 General Anatomical Terminology 29
- A.2 Major Body Regions 31
- A.3 Body Cavities and Membranes 34
- A.4 Organ Systems 37 Atlas Review 40

Chapter 2

The Chemistry of Life 42

- 2.1 Atoms, Ions, and Molecules 43
- 2.2 Water and Mixtures 50
- 2.3 Energy and Chemical Reactions 56
- 2.4 Organic Compounds 59 Study Guide 75

Chapter 3

Cellular Form and Function 78

- 3.1 Concepts of Cellular Structure 79
- 3.2 The Cell Surface 82
- 3.3 Membrane Transport 91
- 3.4 The Cell Interior 101 Study Guide 111

Chapter 4

Genetics and Cellular Function 114

- 4.1 DNA and RNA—The Nucleic Acids 115
- 4.2 Genes and Their Action 120
- 4.3 DNA Replication and the Cell Cycle 129
- 4.4 Chromosomes and Heredity 134 Study Guide 140

Chapter 5

Histology 143

- 5.1 The Study of Tissues 144
- 5.2 Epithelial Tissue 146
- 5.3 Connective Tissue 153
- 5.4 Nervous and Muscular Tissues— Excitable Tissues 162
- 5.5 Cell Junctions, Glands, and Membranes 164
- 5.6 Tissue Growth, Development,Repair, and Degeneration 171

Study Guide 177

PART TWO

Support and Movement



Chapter 6

The Integumentary System 180

- 6.1 The Skin and Subcutaneous Tissue 181
- 6.2 Hair and Nails 190
- 6.3 Cutaneous Glands 195
- 6.4 Skin Disorders 197

Connective Issues 202 Study Guide 203

Chapter 7

Bone Tissue 206

- 7.1 Tissues and Organs of the Skeletal System 207
- 7.2 Histology of Osseous Tissue 209
- 7.3 Bone Development 214
- 7.4 Physiology of Osseous Tissue 220
- 7.5 Bone Disorders 225 Connective Issues 229 Study Guide 230

Chapter 8

The Skeletal System 233

- 8.1 Overview of the Skeleton 234
- 8.2 The Skull 236

- 8.3 The Vertebral Column and Thoracic Cage 250
- 8.4 The Pectoral Girdle and Upper Limb 259
- 8.5 The Pelvic Girdle and Lower Limb 265

Study Guide 275

Chapter 9

Joints 278

- 9.1 Joints and Their Classification 279
- 9.2 Synovial Joints 283
- 9.3 Anatomy of Selected Diarthroses 298

Study Guide 309

Chapter 10

The Muscular System 312

- 10.1 The Structural and Functional Organization of Muscles 313
- 10.2 Muscles of the Head and Neck 322
- 10.3 Muscles of the Trunk 333
- 10.4 Muscles Acting on the Shoulder and Upper Limb 343
- 10.5 Muscles Acting on the Hip and Lower Limb 359

Study Guide 375

Atlas B

Regional and Surface Anatomy 379

- B.1 Regional Anatomy 380
- B.2 The Importance of Surface Anatomy 380
- B.3 Learning Strategy 380

Chapter 11

Muscular Tissue 401

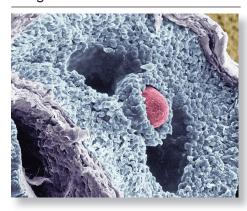
11.1 Types and Characteristics of Muscular Tissue 402

- 11.2 Microscopic Anatomy of Skeletal Muscle 403
- 11.3 The Nerve-Muscle Relationship 408
- 11.4 Behavior of Skeletal Muscle Fibers 411
- 11.5 Behavior of Whole Muscles 418
- 11.6 Muscle Metabolism 423
- 11.7 Cardiac and Smooth Muscle 428

Connective Issues 435 Study Guide 436

PART THREE

Integration and Control



Chapter 12

Nervous Tissue 439

- 12.1 Overview of the Nervous System 440
- 12.2 Properties of Neurons 441
- 12.3 Supportive Cells (Neuroglia) 446
- 12.4 Electrophysiology of Neurons 451
- 12.5 Synapses 460
- 12.6 Neural Integration 466

Connective Issues 474

Study Guide 475

Chapter 13

The Spinal Cord, Spinal Nerves, and Somatic Reflexes 478

- 13.1 The Spinal Cord 479
- 13.2 The Spinal Nerves 487
- 13.3 Somatic Reflexes 500

Study Guide 508

Chapter 14

The Brain and Cranial Nerves 511

- 14.1 Overview of the Brain 512
- 14.2 Meninges, Ventricles, Cerebrospinal Fluid, and Blood Supply 516
- 14.3 The Hindbrain and Midbrain 521
- 14.4 The Forebrain 528
- 14.5 Integrative Functions of the Brain 534
- 14.6 The Cranial Nerves 546 Study Guide 558

Chapter 15

The Autonomic Nervous System and Visceral Reflexes 561

- 15.1 General Properties of the
 Autonomic Nervous System 562
- 15.2 Anatomy of the Autonomic Nervous System 565
- 15.3 Autonomic Effects on Target Organs 572
- 15.4 Central Control of Autonomic Function 577

Study Guide 579

Chapter 16

Sense Organs 582

- 16.1 Properties and Types of Sensory Receptors 583
- 16.2 The General Senses 585
- 16.3 The Chemical Senses 591

16.4 Hearing and Equilibrium 59616.5 Vision 610Study Guide 629

Chapter 17

The Endocrine System 633

- 17.1 Overview of the Endocrine System 634
- 17.2 The Hypothalamus and Pituitary Gland 637
- 17.3 Other Endocrine Glands 649
- 17.4 Hormones and Their Actions 655
- 17.5 Stress and Adaptation 665
- 17.6 Eicosanoids and Paracrine Signaling 666
- 17.7 Endocrine Disorders 667 Connective Issues 674 Study Guide 675

PART FOUR

Regulation and Maintenance



Chapter 18

The Circulatory System: Blood 678

18.1 Introduction 679

18.2 Erythrocytes 684

- 18.3 Blood Types 691
- 18.4 Leukocytes 696
- 18.5 Platelets and Hemostasis—The Control of Bleeding 702

Study Guide 711

Chapter 19

The Circulatory System: The Heart 714

- Overview of the Cardiovascular System 715
- 19.2 Gross Anatomy of the Heart 717
- 19.3 Cardiac Muscle and the Cardiac Conduction System 725
- 19.4 Electrical and Contractile Activity of the Heart 728
- 19.5 Blood Flow, Heart Sounds, and the Cardiac Cycle 734
- 19.6 Cardiac Output 740

Study Guide 746

Chapter 20

The Circulatory System: Blood Vessels and Circulation 749

- 20.1 General Anatomy of the Blood Vessels 750
- 20.2 Blood Pressure, Resistance, and Flow 758
- 20.3 Capillary Exchange 765
- 20.4 Venous Return and Circulatory Shock 769
- 20.5 Special Circulatory Routes 771
- 20.6 Anatomy of the Pulmonary Circuit 772
- 20.7 Systemic Vessels of the Axial Region 773
- 20.8 Systemic Vessels of the Appendicular Region 792

Connective Issues 803

Study Guide 804

Chapter 21

The Lymphatic and Immune Systems 808

- 21.1 The Lymphatic System 809
- 21.2 Nonspecific Resistance 822
- 21.3 General Aspects of Specific Immunity 830
- 21.4 Cellular Immunity 834
- 21.5 Humoral Immunity 837
- 21.6 Immune System Disorders 843

Connective Issues 849

Study Guide 850

Chapter 22

The Respiratory System 854

- 22.1 Anatomy of the Respiratory System 855
- 22.2 Pulmonary Ventilation 866
- 22.3 Gas Exchange and Transport 877
- 22.4 Respiratory Disorders 887

Connective Issues 891

Study Guide 892

Chapter 23

The Urinary System 895

- 23.1 Functions of the Urinary System 896
- 23.2 Anatomy of the Kidney 898
- 23.3 Urine Formation I: Glomerular Filtration 904
- 23.4 Urine Formation II: Tubular Reabsorption and Secretion 910
- 23.5 Urine Formation III: Water Conservation 914
- 23.6 Urine and Renal Function Tests 918
- 23.7 Urine Storage and Elimination 920

Connective Issues 926

Study Guide 927

Chapter 24

Water, Electrolyte, and Acid-Base Balance 930

24.1 Water Balance 931

24.2 Electrolyte Balance 937

24.3 Acid-Base Balance 942

Study Guide 950

Chapter 25

The Digestive System 953

- 25.1 General Anatomy and Digestive Processes 954
- 25.2 The Mouth Through Esophagus 958
- 25.3 The Stomach 965
- 25.4 The Liver, Gallbladder, and Pancreas 974
- 25.5 The Small Intestine 980
- 25.6 Chemical Digestion and Absorption 984
- 25.7 The Large Intestine 990

Connective Issues 996

Study Guide 997

Chapter 26

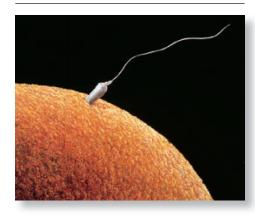
Nutrition and Metabolism 1000

- 26.1 Nutrition 1001
- 26.2 Carbohydrate Metabolism 1012
- 26.3 Lipid and Protein Metabolism 1020
- 26.4 Metabolic States and Metabolic Rate 1023
- 26.5 Body Heat and Thermoregulation 1025

Study Guide 1030

PART FIVE

Reproduction and Development



Chapter 27

The Male Reproductive System 1034

- 27.1 Sexual Reproduction and Development 1035
- 27.2 Male Reproductive Anatomy 1040
- 27.3 Puberty and Climacteric 1047
- 27.4 Sperm and Semen 1050
- 27.5 Male Sexual Response 1055

Study Guide 1061

Chapter 28

The Female Reproductive System 1064

- 28.1 Reproductive Anatomy 1065
- 28.2 Puberty and Menopause 1075
- 28.3 Oogenesis and the Sexual Cycle 1077
- 28.4 Female Sexual Response 1085
- 28.5 Pregnancy and Childbirth 1086
- 28.6 Lactation 1093

Connective Issues 1098

Study Guide 1099

Chapter 29

Human Development and Aging 1102

- 29.1 Fertilization and the Preembryonic Stage 1103
- 29.2 The Embryonic and Fetal Stages 1109
- 29.3 The Neonate 1119
- 29.4 Aging and Senescence 1124 Study Guide 1134

Appendix A: Periodic Table of the Elements A-1

Appendix B: Answer Keys A-2

Appendix C: Symbols, Weights, and

Measures A-13

Appendix D: Biomedical Abbreviations A-14

Glossary G-1

Credits C-1

Index I-1